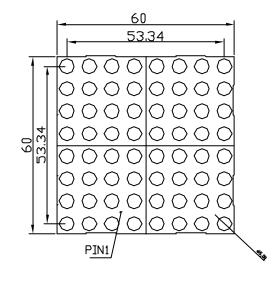


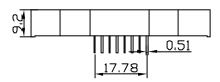
package dimensions

REF: HSN-23088



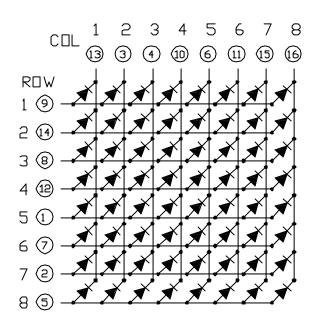


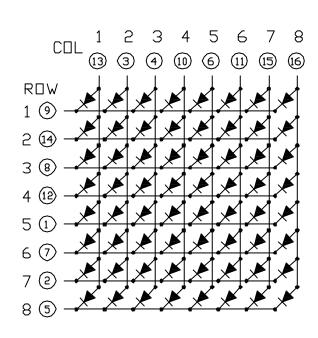
COL	. 1	2	3	4	5	6	7	8
1	\bigcirc	$\overline{\bigcirc}$	\bigcirc	\bigcirc	0	Ō	\bigcirc	\bigcirc
2		\bigcirc	\bigcirc	0	\bigcirc	\bigcirc	\bigcirc	
3		\bigcirc	\bigcirc	000	\bigcirc	\bigcirc	\bigcirc	\bigcirc
4		\bigcirc	\bigcirc	\bigcirc	\bigcirc	\bigcirc	\bigcirc	
5		\bigcirc	\bigcirc	\bigcirc	\bigcirc	\bigcirc	\bigcirc	
6		\bigcirc	\bigcirc	\bigcirc	\bigcirc	\bigcirc	\bigcirc	
7		\bigcirc	\bigcirc	\bigcirc	\bigcirc	\bigcirc	\bigcirc	
8	0	0	Q	0	0	<u>Q</u>	Q	
ROW								



PCB: HSN-23088AB

internal circuit diagram





NOTE:1. All dimensions are in millimeters

2. Tollerance are ± 0.25 mm unless otherwise noted

page:1 of 1